





DA 2690 Stainless

Features:

- Extra slim insert fits in less than 12" upper cabinetry
- · Vented or recirculating
- 4 LED ClearView lights
- 3 fan settings plus intensive level
- Removable, dishwasher-safe panel and grease filters
- Con@ctivity 2.0 communication between hood and cooktop
- Fully integrated, controlled manually, via Con@ctivity 2.0 or via remote control
- · Clean Cover
- Filter saturation indicator
- Delayed shutdown (5-15 minutes)

SPECIFICATIONS		
DA 2690 — Item 28269055USA		
Overall Unit Width	34 ⁵ / ₈ " (880 mm)	
Overall Unit Height	13 ¹ / ₂ " (342 mm)	
Overall Unit Depth	11 ¹ / ₂ " (293 mm)	
Built-In		
Minimum Opening Width	34 ¹ / ₁₆ " (865 mm)	
Minimum Opening Depth	10 ⁷ / ₈ " (276 mm)	
Minimum Opening Height	12⁵/₃" (320 mm)	
Fan		
Fan Speeds	4	
Maximum CFM	625 CFM, (Reducing Collar is available to reduce Air flow to less than 400 CFM, more information on page 7)	
Duct		
Duct Diameter	6" (150 mm)	
Electrical		
Electrical Requirements	120V, 60Hz,15A	
Power Cord	Molded NEMA 5-15 plug, 2.5 ft (0.75 m)	
Shipping		
Shipping Weight	35.5 lbs	
Shipping Dimensions	37 ¹³ / ₁₆ " W x 16" H x 18 ¹ / ₈ " D	
Support		
Call Miele	800.843.7231	
Miele Website	⁴www.mieleusa.com	
20/20 Link	ூ2020technologies.com	

Optional Accessories:



Recirculation kit



DUU 151 Recirculation kit



DKF19-1



OdorFree Charcoal filter required accessory for recirculation mode



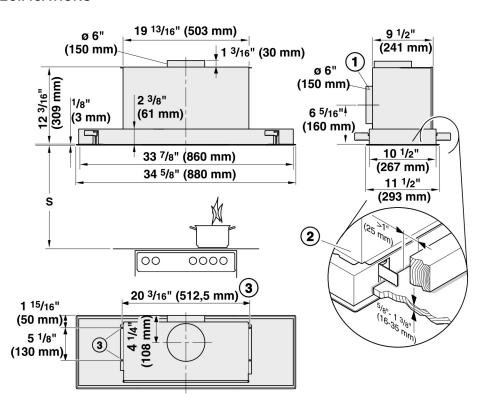
Reducing collar

Reducing collar limits air flow to less than 400 CFM

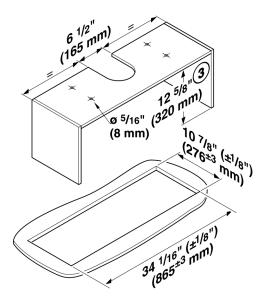


INSTALLATION SPECIFICATIONS

Product Details



Niche/Cutout Details



- 1) The ducting can also be connected at the back.
- ② The ventilation hood is secured in the cut-out by clamps. This requires that the installation surface is made of a solid material, such as wood. Make sure that the material is strong enough to bear the weight of the ventilation hood and the edge extraction panel. There must be a minimum distance of 1" / 25 mm between the areas around the clamps and any structures or components, such as struts or cables.
- 3 Alternatively, the ventilation hood can be secured to four fixing points on an interim shelf.



INSTALLATION SPECIFICATIONS

Distance Between Cooktop and Ventilation Hood (S)

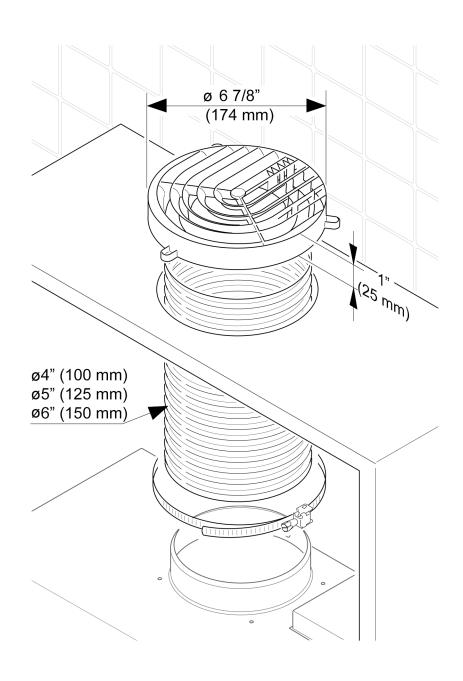
Provided a larger distance is not given by the manufacturer of the cooktop, follow the minimum safety distances between a cooktop and the bottom of the hood.

Please also observe the information contained in the "IMPORTANT SAFETY INSTRUCTIONS" section.

	Minimum distance S	
Cooking appliance	Miele appliance	Non-Miele appliance
Electric Cooktops	24" (610 mm)	
Electric Barbeques and Fryers	26" (660 mm)	
Multiburner Gas Cooktops ≤ 43,000 BTU/hr (12.6 kW), no burner > 15,000 BTU/hr (4.5 kW).	26" (660 mm)	30" (760 mm)
Multiburner Gas Cooktops ≤ 73,800 BTU/hr (21.6 kW), no burner > 16,500 BTU/hr (4.8 kW)	30" (760 mm)	
Multiburner Gas Cooktops > 73,800 BTU/hr (21.6 kW), or one of the burners > 16,500 BTU/hr (4.8 kW)	Not possible	
Single Burner Gas Cooktops ≤ 20,500 BTU/hr (6 kW)	26" (660 mm)	30" (760 mm)
Single Burner Gas Cooktops > 20,500 BTU/hr (6 kW) ≤ 27,600 BTU/hr (8.1 kW)	30" (760 mm)	
Single Burner Gas Cooktops > 27,600 BTU/hr (8.1 kW)	Not possible	

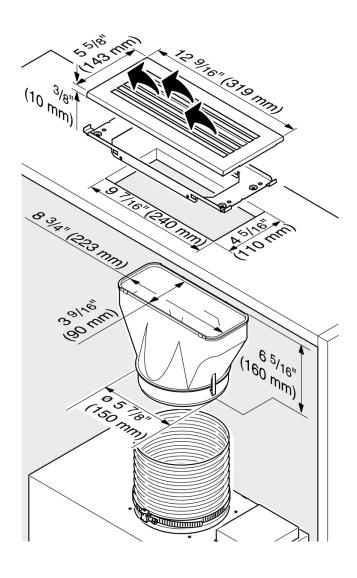


INSTALLATION SPECIFICATIONS
Recirculation Kit DUU 150





INSTALLATION SPECIFICATIONS
Recirculation Kit DUU 151





Reducing Collar (optional accessory)



If you would like to reduce the environmental impact of your ventilation system by limiting the CFM output the Reducing Collar can be installed. It reduces the air flow to less than 400 CFM. Check local building codes for maximum CFM requirements.